

монину кероп				Cosmos Lux International	Net Asset Value	34,550,364.18
February 2021			Sub-fund Portfolio date	DIVERSIFIE 22/02/2021	Currency	EUR
FUND ID						
Fund name	Cosmos Lux International	TNA end of period	34,550,364.18	NAV end of period	3,412.91	
Sub-fund name	DIVERSIFIE	TNA start of period	33,997,468.23	NAV start of period	3,370.43	
ISIN	LU0090272112	TNA Variation	1.63%	NAV Variation	1.26%	
Currency	EUR					

Subscriptions

Redemptions

160,039.98

35,008.78

### RISK MANAGEMENT COMMENTS

Benchmark

FUND RISK PROFILE

Stale price overview THOMAS COOK GP(GB00B1VYCH82) -CONFIRMATION NEEDED ON: BOARD RESOLUTION FIX PRICE GBP 0 CREATED ON 01-JUL-20 -Number of stale days: 28

### Operational risk No issue to report

### Risk Metrics: Scorecard reporting 4Cs (based on NAV date)

Leverage	Counterparty risk	Concentration risk	Liquidity risk

CAC 40

Low



<100% NAV <5% or 10% <10% >90% liquid day

### Investment Compliance dashboard There are no breaches to display.

Investment Compliance specific NA

### Total Expense Ratio - Internal limit 3%

As of 31/12/2020 (Quarterly): Without transaction and performance fees B CAP: 2.73%

Portfolio Turnover As of 31/12/2020 (Quarterly): 114.56%

Please note that PTR displayed is calculated on an annual basis as specified in the CSSF circular 03/122.

VaR - Leverage NA

Liquidity Risk

No issue to report.

### Investment Manager comments

### February 2021



Umbrella	Cosmos Lux International	Net Asset Value	34,550,364.18
Sub-fund	DIVERSIFIE	Currency	EUR
Portfolio date	22/02/2021		

Concentration by Group 20% - Top 10

### Regulatory main limit checks



### OTC Counterparty Risk top 5 contributors

Counterparty	Exposure in Fund Currency	% NAV	Regulatory limit	Not applicable
Not applicable				

### Concentration risk by corporate issuer - Top 10

5.13%	LVMH MOET VUITTON TOTAL SA	Concentration Risk	MEUR	% NAV	Group Name	Instrument type	Exposure value	% NAV
4.30%		LVMH MOET VUITTON	2.28	6.59%	LVMH MOET VUITTON	EQUITY	2,275,560.00	6.59%
6.59%		TOTAL SA	1.77	5.13%	TOTAL SA	EQUITY	1,773,600.00	5.13%
	SANOFI	LOREAL	1.49	4.30%	LOREAL	EQUITY	1,485,670.00	4.30%
	MCDONALDS CORP	SANOFI	1.46	4.23%	SANOFI	EQUITY	1,463,190.00	4.23%
4.23%	SCHNEIDER ELECTRIC SA	MCDONALDS CORP	1.32	3.82%	MCDONALDS CORP	Multiple	1,318,685.95	3.81%
	AIR LIQUIDE	SCHNEIDER ELECTRIC SA	1.27	3.68%	SCHNEIDER ELECTRIC SA	EQUITY	1,273,140.00	3.68%
	NEWMONT MINING CORP	AIR LIQUIDE	1.08	3.14%	AIR LIQUIDE	EQUITY	1,083,630.00	3.14%
1.99%	PERNOD-RICARD SA	NEWMONT MINING CORP	0.85	2.47%	RBC Investor Services Bank SA	CASH	1,008,623.63	2.91%
		PERNOD-RICARD SA	0.76	2.21%	NEWMONT MINING CORP	Multiple	852,848.47	2.47%
3.82%	KERING	KERING	0.69	1.99%	PERNOD-RICARD SA	Multiple	764,431.22	2.21%

### Top 5 contributors to Cover Rule

3.14%

### Top 5 contributors to Cover Rule

3.68%

Instrument code	Instrument Name	Instrument type	Negative exposure	% NAV	Obligation of payment and delivery	0.00
Not applicable					-	

Liquid assets



ALERT COLORS:

No Breach

Warning > 80 % from regulatory limit

Breach

### February 2021



Umbrella

Sub-fund

Portfolio date

Cosmos Lux International Net Asset Value 34,550,364.18 DIVERSIFIE Currency EUR 22/02/2021

Commitment Approach MEUR % NAV 1.00% Global Risk Exposure 0.00 0.00% . Netting / Hedging 0.00 0.00% 0.50% Net Commitment 0.00 0.00% 0.00% -0.50% Global Risk Exposure Netting / Hedging Net commitment

### Top 10 commitment contributors

Instrument code Name Instrument type Absolute value % NAV

Not applicable

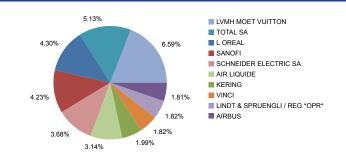
### February 2021

### Top 10 fund holdings (w/o cash & FDI)

Top 10 holdings	Asset type	ISIN	% NA\
LVMH MOET VUITTON	Common stock	FR0000121014	6.59%
TOTAL SA	Common stock	FR0000120271	5.13%
L OREAL	Common stock	FR0000120321	4.30%
SANOFI	Common stock	FR0000120578	4.23%
SCHNEIDER ELECTRIC SA	Common stock	FR0000121972	3.68%
AIR LIQUIDE	Common stock	FR0000120073	3.14%
KERING	Common stock	FR0000121485	1.99%
VINCI	Common stock	FR0000125486	1.82%
LINDT & SPRUENGLI / REG *OPR	Common stock	CH0010570759	1.82%
AIRBUS	Common stock	NL0000235190	1.81%

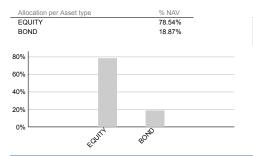
# ) LEMANIK

Umbrella	Cosmos Lux International	Net Asset Value	34,550,364.18
Sub-fund	DIVERSIFIE	Currency	EUR
Portfolio date	22/02/2021		

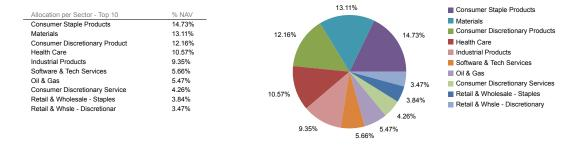


### Asset allocation: Asset Type, Risk Country & Industrial Sector (Bloomberg BICS)\*

\*w/o cash & FDI



Allocation per Risk Country - Top 10	% NAV
France	60.27%
United States	19.07%
Switzerland	6.05%
Canada	2.22%
Germany	2.16%
Luxembourg	1.98%
United Kingdom	1.49%
Netherlands	1.47%
Japan	0.79%
Denmark	0.64%

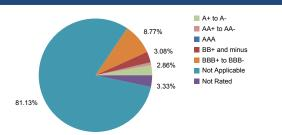


### Credit risk: Rating & Duration distribution

Ratings Distribution	Total Market Value	% NAV	
AAA	30,375.70	0.09%	
AA+ to AA-	259,528.06	0.75%	
A+ to A-	988,389.97	2.86%	
BBB+ to BBB-	3,030,376.55	8.77%	
BB+ and minus	1,063,120.68	3.08%	
Not Rated	1,149,578.02	3.33%	
Not Applicable	28,028,995.37	81.13%	

LAM Credit score *	Total Market Value	% NAV
IG1	0.00	0.00%
IG2 to IG4	0.00	0.00%
IG5 to IG7	0.00	0.00%
IG8 to IG10	0.00	0.00%
HY1 to HY3	0.00	0.00%
HY4 to HY6	0.00	0.00%
DS1 or minus	0.00	0.00%
Not rated	6,521,368.98	18.87%
Not Applicable	28,028,995.37	81.13%

\*Independant credit scoring ran by Lemanik Asset Management

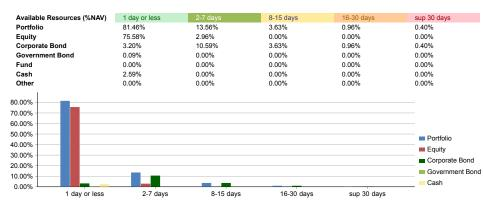


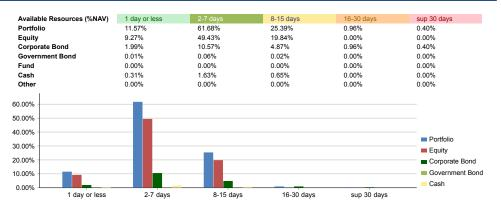
Durations distribution	Total Market Value	% NAV
0	0.00	0.00%
0 to 1	244,237.18	0.71%
1 to 3	1,425,767.63	4.13%
3 to 5	2,171,464.24	6.28%
5 to 7	999,629.49	2.89%
7 to 10	1,262,702.97	3.65%
above 10	370,163.37	1.07%
Not Applicable	28,076,399.47	81.26%

February 2021

## **Baseline Scenario**

### PORTFOLIO LIQUIDITY PROFILE - ASSET SIDE - WATERFALL





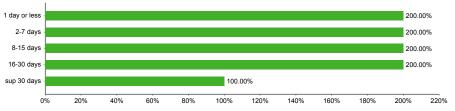
Net Asset Value

Currency

34,550,364.18

EUR

### **REDEMPTION COVERAGE RATIO - WATERFALL**



**REDEMPTION COVERAGE RATIO - SLICING** 

LEMANIK

PORTFOLIO LIQUIDITY PROFILE - ASSET SIDE - SLICING

Cosmos Lux International

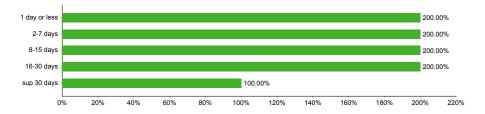
DIVERSIFIE

22/02/2021

Umbrella

Sub-fund

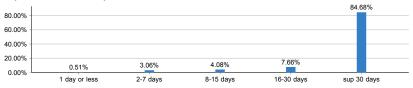
Portfolio date



\*Values are capped to 200% for graphical representation purposes

### LIABILITY LIQUIDITY PROFILE - NET

### Expected Net Redemptions

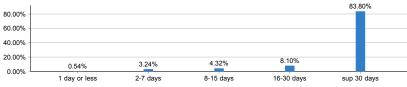


### Net Redemptions

Liquidity Metrics	Aggregate	Mixed
Max 1 days over 5 year(s)	28.99%	0.00%
Max 7 days over 5 year(s)	30.35%	0.00%
Max 30 days over 5 year(s)	30.36%	0.00%
Prob of exceeding 5 percent	0.14%	0.00%
Prob of exceeding 10 percent	0.09%	0.00%
Prob of exceeding 20 percent	0.05%	0.00%
Prob of exceeding 50 percent	0.00%	0.00%

### LIABILITY LIQUIDITY PROFILE - GROSS

### **Expected Gross Redemptions**

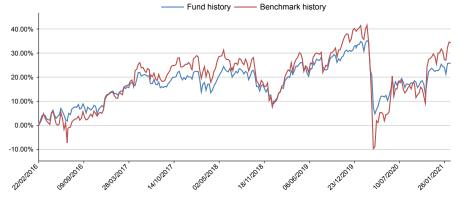


### **Gross Redemptions**

Liquidity Metrics	Aggregate	Mixed	
Max 1 days over 5 year(s)	29.05%	0.00%	
Max 7 days over 5 year(s)	30.43%	0.00%	
Max 30 days over 5 year(s)	30.44%	0.00%	
Prob of exceeding 5 percent	0.14%	0.00%	
Prob of exceeding 10 percent	0.09%	0.00%	
Prob of exceeding 20 percent	0.05%	0.00%	
Prob of exceeding 50 percent	0.00%	0.00%	

### February 2021

### Performance Fund Vs. Benchmark\*



Benchmark's top 5 components	
CAC 40	100.00
Top 5 holdings	% NAV
LVMH MOET VUITTON	6.59%
TOTAL SA	5.13%
L OREAL	4.30%
SANOFI	4.23%
SCHNEIDER ELECTRIC SA	3.68%
Total	23.93%

\*Performance data is displayed on a rolling 5-year period

### **Risk Ratios**

	Fund	Benchmark
Monthly performance	1.26	5.39
3 months performance	1.58	4.51
Year to date performance	2.44	3.20
1 year performance	-6.64	-0.42
3 years performance (p.a.)	2.18	2.57
5 years performance (p.a.)	4.27	5.79

	Fund	Benchmark
1 year volatility	19.07	37.73
3 years volatility	13.76	24.87
1 Year performance/volatility	-0.35	-0.01
3 Years performance/volatility	0.16	0.10

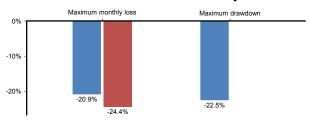
Fund
35.48
23.38

Tracking error is computed based on weekly NAV data points

	Fund
1 year beta	0.19
3 years beta	0.22

# 1 year chart of volatility 40% 1 30% 2 19.1% 1 19.1% Benchmark

### Maximum losses over the last 5 years





Umbrella Cosmos Lux International Sub-fund DIVERSIFIE Portfolio date 22/02/2021

Net Asset Value34,550,364.18CurrencyEUR